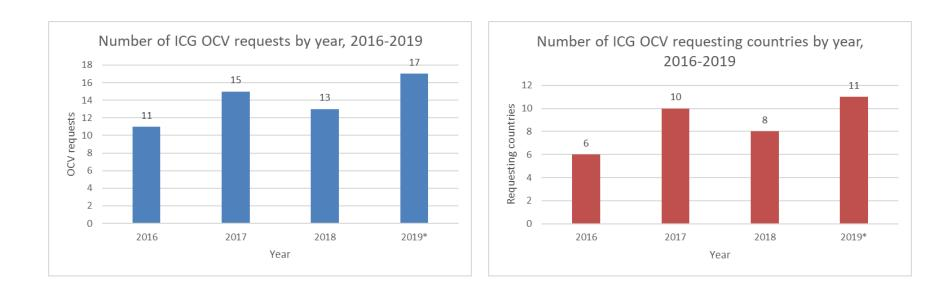
ICG OCV Requests 2019*

6th Oral Cholera Vaccine Working Group Meeting

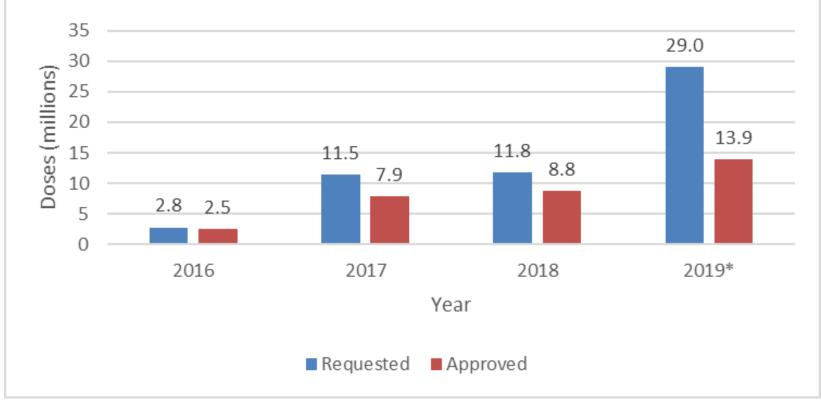
Geneva, 3-4 December 2019

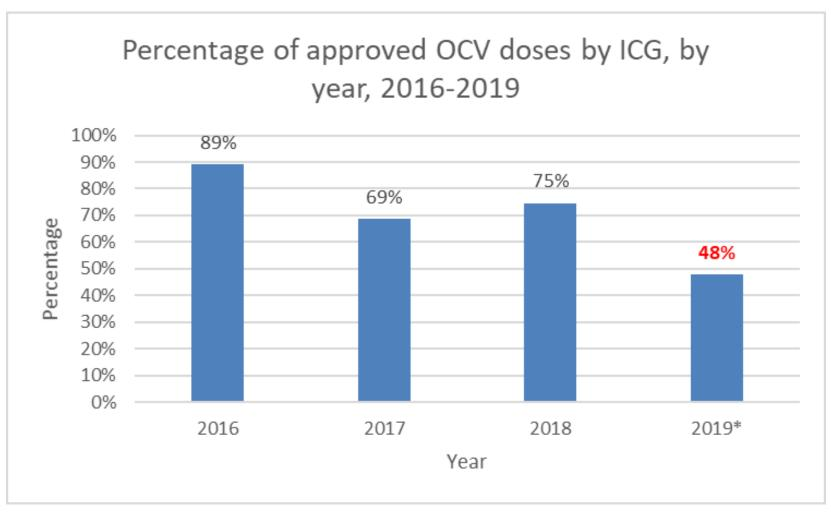
Outline

- 1. Overview of OCV requests to the emergency stockpile
- 2. ICG performance indicators 2019

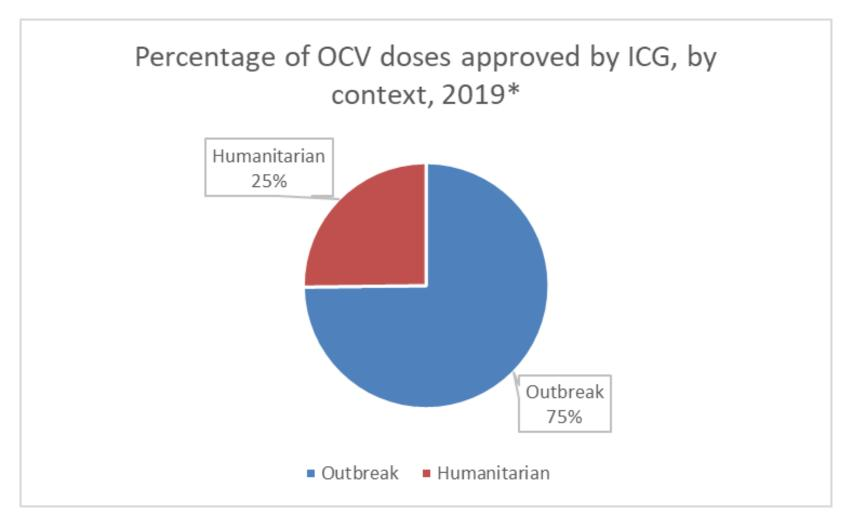


Number of OCV doses requested and approved by ICG, by year, 2016-2019





- Reasons for low percentage of approved doses by ICG in 2019 (48%):
 - Requests <u>not</u> approved:
 - OB clearly declining or over (4 req.)
 - Low risk of cholera OB (humanitarian context) (2 req.)
 - Requests <u>partially</u> approved:
 - Low OCV supply: Doses approved only for areas with very high risk of OB (2 req.)
 - Wastage rate (1 req.)



ICG performance indicators 2019* A timely response is essential...



ICG performance indicators 2019* A timely response is essential...



Average of ICG OCV indicators 2019*



ICG performance indicators 2019* A timely response is essential...



Average of ICG OCV indicators 2019*



Thank you!